

Rat TRPV3 Antibody (C-term)

Purified Rabbit Polyclonal Antibody (Pab) Catalog # AP1425b

Specification

Rat TRPV3 Antibody (C-term) - Product Information

Application WB, IHC-P,E **Primary Accession 040YD9** Reactivity Human Host **Rabbit** Clonality **Polyclonal** Isotype Rabbit IgG Calculated MW 90273 Antigen Region 662-692

Rat TRPV3 Antibody (C-term) - Additional Information

Other Names

Heat sensitive channel TRPV3

Target/Specificity

This Rat TRPV3 antibody is generated from rabbits immunized with a KLH conjugated synthetic peptide between 662-692 amino acids from the C-terminal region of rat TRPV3.

Dilution

WB~~1:1000 IHC-P~~1:10~50

Format

Purified polyclonal antibody supplied in PBS with 0.09% (W/V) sodium azide. This antibody is purified through a protein G column, followed by dialysis against PBS.

Storage

Maintain refrigerated at 2-8°C for up to 2 weeks. For long term storage store at -20°C in small aliquots to prevent freeze-thaw cycles.

Precautions

Rat TRPV3 Antibody (C-term) is for research use only and not for use in diagnostic or therapeutic procedures.

Rat TRPV3 Antibody (C-term) - Protein Information

Name Trpv3 {ECO:0000313|RGD:1564531}

Cellular Location

Membrane {ECO:0000256|ARBA:ARBA00004141}; Multi- pass membrane protein $\{ECO:0000256|ARBA:ARBA00004141\}$




Rat TRPV3 Antibody (C-term) - Protocols

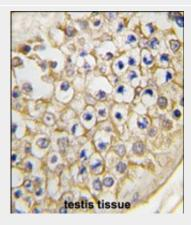
Provided below are standard protocols that you may find useful for product applications.

- Western Blot
- Blocking Peptides
- Dot Blot
- <u>Immunohistochemistry</u>
- Immunofluorescence
- <u>Immunoprecipitation</u>
- Flow Cytomety
- Cell Culture

Rat TRPV3 Antibody (C-term) - Images



Western blot analysis of TRPV3 Antibody (C-term) (Cat.#AP1425b) in HL60 cell line lysates (35ug/lane). TRPV3(arrow) was detected using the purified Pab.

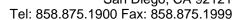


Formalin-fixed and paraffin-embedded human testis tissue reacted with TRPV3 Antibody (C-term) (Cat.#AP1425b), which was peroxidase-conjugated to the secondary antibody, followed by DAB staining. This data demonstrates the use of this antibody for immunohistochemistry; clinical relevance has not been evaluated.

Rat TRPV3 Antibody (C-term) - Background

TRPV3 belongs to a family of nonselective cation channels that function in a variety of processes, including temperature sensation and vasoregulation. The thermosensitive members of this family







are expressed in subsets of sensory neurons that terminate in the skin, and are activated at distinct physiological temperatures. This channel is activated at temperatures between 22 and 40 degrees C.

Rat TRPV3 Antibody (C-term) - References

Frederick, J., Biochem. Biophys. Res. Commun. 358 (4), 1058-1064 (2007) Asakawa, M., J. Invest. Dermatol. 126 (12), 2664-2672 (2006)