

HAVCR1 Antibody (monoclonal) (M02)

Mouse monoclonal antibody raised against a partial recombinant HAVCR1. Catalog # AT2319a

Specification

HAVCR1 Antibody (monoclonal) (M02) - Product Information

Application WB, E **Primary Accession** 096D42 NM 012206 Other Accession Reactivity Human Host Mouse Clonality **Monoclonal** Isotype IgG2a Kappa Calculated MW 39250

HAVCR1 Antibody (monoclonal) (M02) - Additional Information

Gene ID 26762

Other Names

Hepatitis A virus cellular receptor 1, HAVcr-1, Kidney injury molecule 1, KIM-1, T-cell immunoglobulin and mucin domain-containing protein 1, TIMD-1, T-cell immunoglobulin mucin receptor 1, TIM, TIM-1, T-cell membrane protein 1, HAVCR1, KIM1, TIM1, TIMD1

Target/Specificity

HAVCR1 (NP_036338 , 23 a.a. \sim 122 a.a) partial recombinant protein with GST tag. MW of the GST tag alone is 26 KDa.

Dilution

WB~~1:500~1000

E~~N/A

Format

Clear, colorless solution in phosphate buffered saline, pH 7.2.

Storage

Store at -20°C or lower. Aliquot to avoid repeated freezing and thawing.

Precautions

HAVCR1 Antibody (monoclonal) (M02) is for research use only and not for use in diagnostic or therapeutic procedures.

HAVCR1 Antibody (monoclonal) (M02) - Protocols

Provided below are standard protocols that you may find useful for product applications.

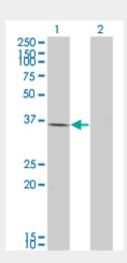
• Western Blot



Tel: 858.875.1900 Fax: 858.875.1999

- Blocking Peptides
- Dot Blot
- <u>Immunohistochemistry</u>
- Immunofluorescence
- Immunoprecipitation
- Flow Cytomety
- Cell Culture

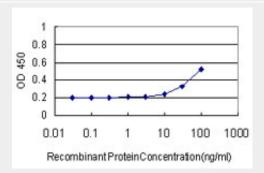
HAVCR1 Antibody (monoclonal) (M02) - Images



Western Blot analysis of HAVCR1 expression in transfected 293T cell line by HAVCR1 monoclonal antibody (M02), clone 2B9.

Lane 1: HAVCR1 transfected lysate(38.72 KDa).

Lane 2: Non-transfected lysate.



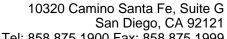
Detection limit for recombinant GST tagged HAVCR1 is approximately 10ng/ml as a capture antibody.

HAVCR1 Antibody (monoclonal) (M02) - Background

The protein encoded by this gene is a membrane receptor for both human hepatitis A virus (HHAV) and TIMD4. The encoded protein may be involved in the moderation of asthma and allergic diseases. The reference genome represents an allele that retains a MTTVP amino acid segment that confers protection against atopy in HHAV seropositive individuals. Three transcript variants encoding the same protein have been found for this gene.

HAVCR1 Antibody (monoclonal) (M02) - References

Evaluating the discriminative power of multi-trait genetic risk scores for type 2 diabetes in a





Tel: 858.875.1900 Fax: 858.875.1999

northern Swedish population. Fontaine-Bisson B, et al. Diabetologia, 2010 Oct. PMID 20571754. Identification of HAVCR1 gene haplotypes associated with mRNA expression levels and susceptibility to autoimmune diseases. Garc?a-Lozano JR, et al. Hum Genet, 2010 Aug. PMID 20549518. Interleukin-9 polymorphism in infants with respiratory syncytial virus infection: an opposite effect in boys and girls. Schuurhof A, et al. Pediatr Pulmonol, 2010 Jun. PMID 20503287. TIM1 haplotype may control the disease progression to AIDS in a HIV-1-infected female cohort in Thailand. Wichukchinda N, et al. AIDS, 2010 Jul 17. PMID 20479636. Large-scale candidate gene analysis of spontaneous clearance of hepatitis C virus. Mosbruger TL, et al. | Infect Dis, 2010 May 1. PMID 20331378.