

## IL18BP Antibody (monoclonal) (M05)

Mouse monoclonal antibody raised against a full length recombinant IL18BP. Catalog # AT2507a

# **Specification**

# IL18BP Antibody (monoclonal) (M05) - Product Information

**Application** WB, E **Primary Accession** 095998 BC044215 Other Accession Reactivity Human Host mouse Clonality **Monoclonal** Isotype IgG2b Kappa Calculated MW 21099

## IL18BP Antibody (monoclonal) (M05) - Additional Information

#### **Gene ID 10068**

#### **Other Names**

Interleukin-18-binding protein, IL-18BP, Tadekinig-alfa, IL18BP

#### Target/Specificity

IL18BP (AAH44215, 31 a.a. ~ 194 a.a) full-length recombinant protein with GST tag. MW of the GST tag alone is 26 KDa.

## Dilution

WB~~1:500~1000

E~~N/A

### **Format**

Clear, colorless solution in phosphate buffered saline, pH 7.2.

Store at -20°C or lower. Aliquot to avoid repeated freezing and thawing.

#### **Precautions**

IL18BP Antibody (monoclonal) (M05) is for research use only and not for use in diagnostic or therapeutic procedures.

#### IL18BP Antibody (monoclonal) (M05) - Protocols

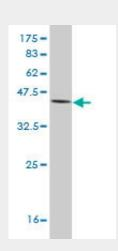
Provided below are standard protocols that you may find useful for product applications.

- Western Blot
- Blocking Peptides
- Dot Blot

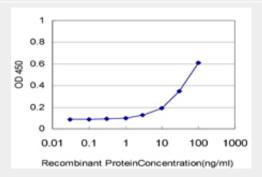


- Immunohistochemistry
- Immunofluorescence
- Immunoprecipitation
- Flow Cytomety
- Cell Culture

# IL18BP Antibody (monoclonal) (M05) - Images



Antibody Reactive Against Recombinant Protein. Western Blot detection against Immunogen (43.78 KDa).



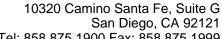
Detection limit for recombinant GST tagged IL18BP is approximately 3ng/ml as a capture antibody.

## IL18BP Antibody (monoclonal) (M05) - Background

The protein encoded by this gene is an inhibitor of the proinflammatory cytokine IL18. This protein binds to IL18, prevents the binding of IL18 to its receptor, and thus inhibits IL18-induced IFN-gamma production. This protein is constitutively expressed and secreted in mononuclear cells. The expression of this protein can be enhanced by IFN-gamma. An elevated level of this protein is detected in the intestinal tissues of patients with Crohn's disease. Alternative splicing results in multiple transcript variants.

## IL18BP Antibody (monoclonal) (M05) - References

A genetic association study of maternal and fetal candidate genes that predispose to preterm prelabor rupture of membranes (PROM). Romero R, et al. Am J Obstet Gynecol, 2010 Jul 29. PMID 20673868.Identification of fetal and maternal single nucleotide polymorphisms in candidate genes that predispose to spontaneous preterm labor with intact membranes. Romero R, et al. Am J Obstet Gynecol, 2010 May. PMID 20452482.Large-scale candidate gene analysis of spontaneous clearance of hepatitis C virus. Mosbruger TL, et al. J Infect Dis, 2010 May 1. PMID 20331378.Failure of interferon gamma to induce the anti-inflammatory interleukin 18 binding protein in familial





Tel: 858.875.1900 Fax: 858.875.1999

hemophagocytosis. Nold-Petry CA, et al. PLoS One, 2010 Jan 13. PMID 20072626.Plasma IL-18 and IL-18BP are altered differently in reverse remodeling following aortic valve replacement. Majak P, et al. Scand Cardiovasc J, 2010 Apr. PMID 19961286.