

STAMBP Antibody (monoclonal) (M01)

Mouse monoclonal antibody raised against a full length recombinant STAMBP. Catalog # AT4058a

Specification

STAMBP Antibody (monoclonal) (M01) - Product Information

IF, E Application **Primary Accession** 095630 Other Accession BC065574 Reactivity Human Host mouse Clonality **Monoclonal** Isotype IgG2a kappa Calculated MW 48077

STAMBP Antibody (monoclonal) (M01) - Additional Information

Gene ID 10617

Other Names

STAM-binding protein, 3419-, Associated molecule with the SH3 domain of STAM, Endosome-associated ubiquitin isopeptidase, STAMBP, AMSH

Target/Specificity

STAMBP (AAH65574, 1 a.a. ~ 424 a.a) full-length recombinant protein with GST tag. MW of the GST tag alone is 26 KDa.

Dilution

IF~~1:50~200 E~~N/A

Format

Clear, colorless solution in phosphate buffered saline, pH 7.2.

Storage

Store at -20°C or lower. Aliquot to avoid repeated freezing and thawing.

Precautions

STAMBP Antibody (monoclonal) (M01) is for research use only and not for use in diagnostic or therapeutic procedures.

STAMBP Antibody (monoclonal) (M01) - Protocols

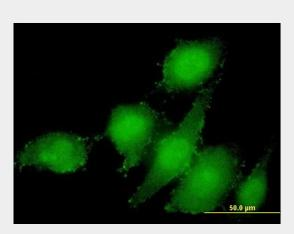
Provided below are standard protocols that you may find useful for product applications.

- Western Blot
- Blocking Peptides

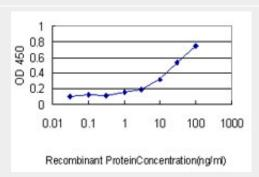


- Dot Blot
- Immunohistochemistry
- Immunofluorescence
- <u>Immunoprecipitation</u>
- Flow Cytomety
- Cell Culture

STAMBP Antibody (monoclonal) (M01) - Images



Immunofluorescence of monoclonal antibody to STAMBP on HeLa cell . [antibody concentration 10 ug/ml]



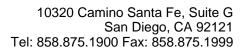
Detection limit for recombinant GST tagged STAMBP is approximately 0.3ng/ml as a capture antibody.

STAMBP Antibody (monoclonal) (M01) - Background

Cytokine-mediated signal transduction in the JAK-STAT cascade requires the involvement of adaptor molecules. One such signal-transducing adaptor molecule contains an SH3 domain that is required for induction of MYC and cell growth. The protein encoded by this gene binds to the SH3 domain of the signal-transducing adaptor molecule, and plays a critical role in cytokine-mediated signaling for MYC induction and cell cycle progression. Multiple alternatively spliced transcript variants encoding the same protein isoform have been found for this gene.

STAMBP Antibody (monoclonal) (M01) - References

AMSH interacts with ESCRT-0 to regulate the stability and trafficking of CXCR4. Sierra MI, et al. J Biol Chem, 2010 Apr 30. PMID 20159979. Discovery of novel human transcript variants by analysis of intronic single-block EST with polyadenylation site. Wang P, et al. BMC Genomics, 2009 Nov 12. PMID 19906316. Endosomal deubiquitinating enzymes control ubiquitination and down-regulation of protease-activated receptor 2. Hasdemir B, et al. J Biol Chem, 2009 Oct 9. PMID 19684015. Defining the human deubiquitinating enzyme interaction landscape. Sowa ME, et al. Cell, 2009 Jul 23. PMID





19615732.An empirical framework for binary interactome mapping. Venkatesan K, et al. Nat Methods, 2009 Jan. PMID 19060904.